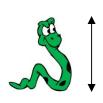

## Same Size - Guided Lesson Explanation


## Explanation#1


Step 1) First we have to see what is being asked.

Step 2) The first object and the second object are of same size, third and fourth object is bigger than the first and second. So, underline the first two objects.



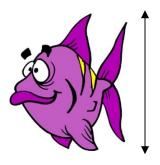







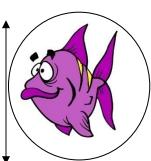
## Explanation#2

The third and the fourth fish are the same size. The first and second fish are bigger than the third and fourth. Draw circles around the third and fourth fish.









## Explanation#3

The dog on the far right is the same size as the dog on the far left. Draw red boxes around them.







