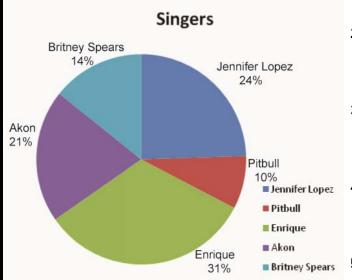
## Reading Circle Graphs- Worksheet 1

Use the graph to answer the following:



 About what percent of singer popularity did Enrique receive?
 A. 24% B. 13% C. 31% D. 6%

2. How many people voted for Akon?

A. 21% B. 31% C. 23% D. 21%

3. How far in front of Pitbull is Enrique?

A. 14% B. 21% C. 11% D. 6%

4. What percentage voted for Britney Spears as their favorite singer?A. 29% B. 31% C. 17% D. 14%

**5.** How many people voted for Jennifer Lopez?

A. 31% B. 24% C. 14% D. 6%

**6.** About what percent of drink represents Pepsi?

A. 45% B. 7% C. 36% D. 8%

**7.** What percentage of people chose Chocolate Shake?

A. 26% B. 16% C. 14% D. 15%

**8.** What percentage of people chose Mountain Dew?

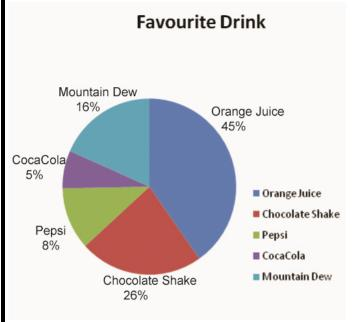
A. 45% B. 14% C. 16% D. 26%

**9.** What percentage of people chose Orange Juice?

A. 34% B. 45% C. 25% D. 5%

10 Which is the most popular Drink?

A. Orange Juice B. Pepsi C. Coca cola D. Mountain Dew

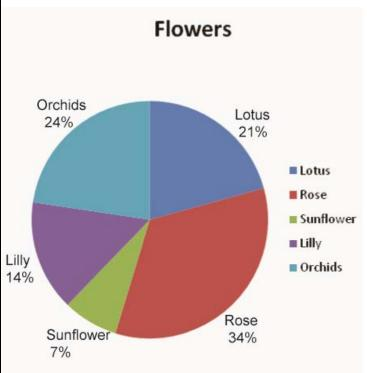


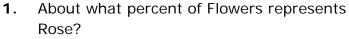
Name \_\_\_\_\_

Date \_\_\_\_\_

### Topic: Reading Circle Graphs- Worksheet 2

Use the graph to answer the following:





A. 24% B. 34% C. 31% D. 6%

### **2.** What percentage of people chose Lotus?

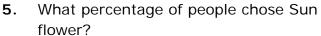
A. 7% B. 31% C. 23% D. 21%

# **3.** About what percent of flowers represents Orchids?

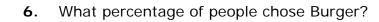
A. 24% B. 21% C. 11% D. 6%

**4.** What percentage of people chose Lilly as their favorite Flower?

A. 29% B. 31% C. 17% D. 14%



A. 31% B. 7% C. 14% D. 6%



A. 45% B. 7% C. 20% D. 8%

**7.** What percentage of people chose Biscuit?

A. 11% B. 16% C. 14% D. 15%

**8.** What percentage of people chose Bread?

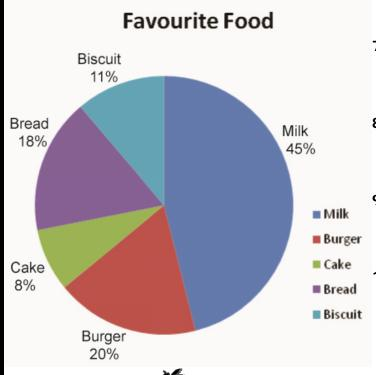
A. 45% B. 14% C. 18% D. 26%

**9.** What percentage of people chose Cake?

A. 34% B. 45% C. 25% D. 8%

**10** Which is the most popular Food?

A. Bread B. Milk C. Burger D. Cake

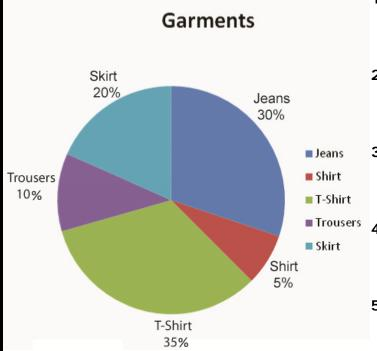


Name \_\_\_\_\_

Date \_\_\_\_\_

## Topic: Reading Circle Graphs- Worksheet 3

Use the graph to answer the following:



**1.** About what percent of Garments represents Shirt?

A. 24% B. 35% C. 31% D. 5%

**2.** About what percent of Garments represents Trousers?

A. 10% B. 31% C. 23% D. 30%

**3.** About what percent of Garments represents Skirt?

A. 24% B. 20% C. 35% D. 6%

**4.** About what percent of Garments represents Jeans?

A. 30% B. 50% C. 16% D. 14%

**5.** About what percent of Garments represents T-Shirts?

A. 35% B. 7% C. 14% D. 6%



A. 45% B. 25% C. 20% D. 4%

**7.** What percentage of people chose Scooter?

A. 11% B. 16% C. 14% D. 15%

8. What percentage of people chose Cycle?

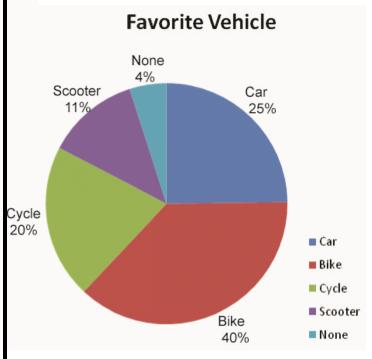
A. 45% B. 14% C. 18% D. 20%

**9.** What percentage of people chose none?

A. 25% B. 4% C. 25% D. 20%

10 Which is the most popular vehicle?

A. Bike B. Car C. Scooter D. Cycle

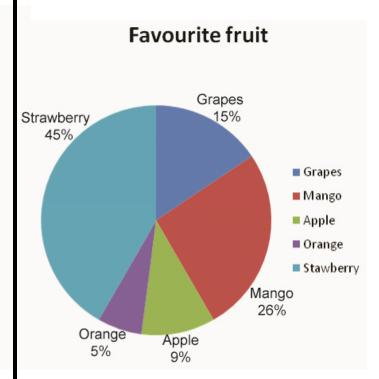


Name \_\_\_\_\_

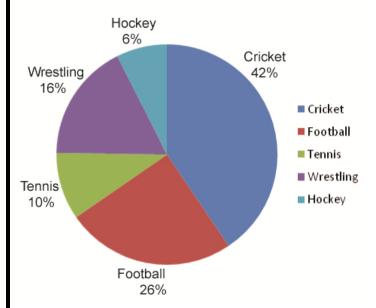
Date \_\_\_\_\_

Topic: Reading Circle Graphs- Worksheet 4

Use the graph to answer the following:



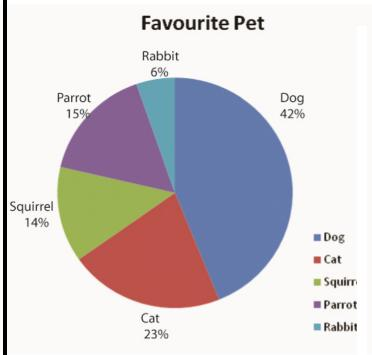


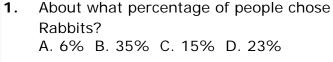


- What percentage of people chose Grapes?
   A. 24% B. 35% C. 15% D. 5%
- What percentage of people chose Apples?A. 9% B. 31% C. 23% D. 30%
- What percentage of people chose Mango?A. 45% B. 20% C. 26% D. 9%
- 4. What percentage of people chose Strawberry as their favorite fruit?A. 30% B. 45% C. 16% D. 14%
- What percentage of people chose Orange?A. 35% B. 7% C. 14% D. 5%
- What percentage of people chose Football?A. 10% B. 26% C. 6% D. 4%
- 7. What percentage of people chose Hockey?A. 16% B. 10% C. 6% D. 15%
- What percentage of people chose Tennis?A. 10% B. 14% C. 18% D. 20%
- 9. What percentage of people chose Wrestling?A. 25% B. 4% C. 25% D. 16%
- Which is the most popular sport?A. Cricket B. Football C. Tennis D. Hockey

## Topic: Reading Circle Graphs- Worksheet 5

Use the graph to answer the following:





- About what percentage of people chose Squirrels?A. 9% B. 31% C. 14% D. 30%
- 3. About what percentage of people chose Parrots?A. 45% B. 15% C. 26% D. 9%
- 4. About what percentage of people chose Dog?A. 23% B. 45% C. 16% D. 42%
- About what percentage of people chose Cat?A. 23% B. 7% C. 14% D. 15%
- About what percent of Cell Phones are Blackberries?A. 10% B. 26% C. 6% D. 9%
- 7. About what percent of Cell Phones are Samsung?A. 16% B. 10% C. 6% D. 15%
- About what percent of Cell Phones are Sony Ericson?A. 10% B. 14% C. 18% D. 9%

A. 10% B. 14% C. 18% D. 9%

- 9. About what percent of Cell Phones are Apple Iphones?
  A. 19% B. 9% C. 26% D. 36%
- Which is the most popular Cell Phone brand?A. Blackberry B. Sony Ericson C. Samsung D. Nokia

