
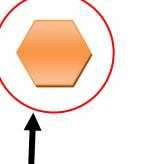
Find the Biggest - Guided Lesson Explanation

Explanation#1

Step 1) I like to make a circle and see which shape takes up most of the that shape.

Step 2) Starting with first hexagon, we find that the second hexagon is the biggest among the three hexagon given. So, circle the biggest hexagon i.e. the second hexagon.



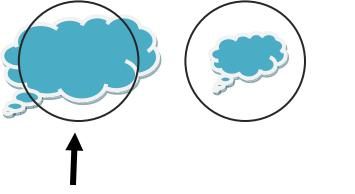




Explanation#2

Step 1) I like to make a circle and see which shape takes up most of the that shape.

Step 2) Starting with first cloud, we find that the first cloud is the biggest among the three cloud given. So, circle the biggest cloud i.e. the first cloud.





Explanation#3

Step 1) I like to make a circle and see which shape takes up most of the that shape.

Step 2) Starting with first face, we find that the third face is the biggest among the three face given. So, circle the biggest face i.e. the third face.

