Name											

Date							



Father's Day Gift

We got Dad the best gift ever, a brand new tie! Look at each box holding a tie. Partition the box into equal areas and then express each part as a unit fraction.





Partition this tie box into fourths.

What is the unit fraction of each part?



Partition this tie box into halves.

What is the unit fraction of each part? _____



Partition this tie box into sixths.

What is the unit fraction of each part?



Partition this tie box into thirds.

What is the unit fraction of each part? _____



Partition this tie box into tenths.

What is the unit fraction of each part?



Partition this tie box into fifths.

What is the unit fraction of each part?



Partition this tie box into eighths.

What is the unit fraction of each part? _____



Partition this tie box into twelfths.

What is the unit fraction of each part?



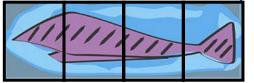
Name	Date



Father's Day Gift

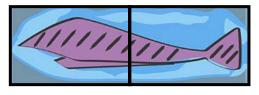
We got Dad the best gift ever, a brand new tie! Look at each box holding a tie. Partition the box into equal areas and then express each part as a unit fraction.





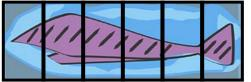
Partition this tie box into fourths.

What is the unit fraction of each part? 1/4



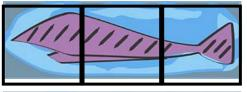
Partition this tie box into halves.

What is the unit fraction of each part? 1/2



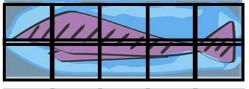
Partition this tie box into sixths.

What is the unit fraction of each part? 1/6



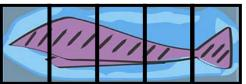
Partition this tie box into thirds.

What is the unit fraction of each part? 1/3



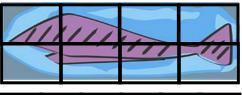
Partition this tie box into tenths.

What is the unit fraction of each part? 1/10



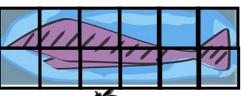
Partition this tie box into fifths.

What is the unit fraction of each part? 1/5



Partition this tie box into eighths.

What is the unit fraction of each part? 1/8



Partition this tie box into twelfths.

What is the unit fraction of each part? 1/12