
Date _____

Organizing and Understanding Data - Guided Lesson Explanations


Explanation to #1

Step 1) Count all teachers of each subject.


English teachers



History teachers



Geography teachers



Step 2) now we can easily answer the three questions.

- A) After counting, there are 3 geography teachers.
- B) There are 5 history teachers which is the biggest number of teachers.
- C) 3 is the smallest number and that is for the geography teachers.



Na	me
----	----

Date _____

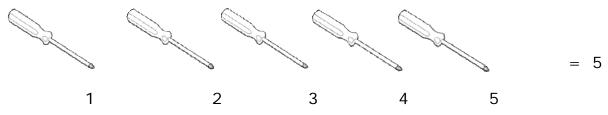
Explanation to #2

Step 1) Start counting all tools one by one.

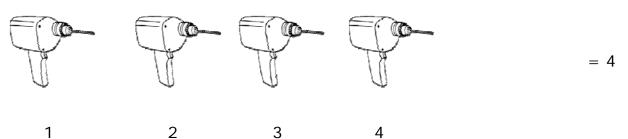
Hammer



Screw driver



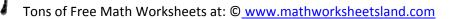
Drill



Step 2) now we can easily answer three questions.

- A) After counting, we find that there are 4 drills in the store.
- B) There are 5 screw drivers which is the biggest number of tools.
- C) After counting, add all the tools (Hammer + Screw driver + Drill)

$$(2 + 5 + 4) = 11$$

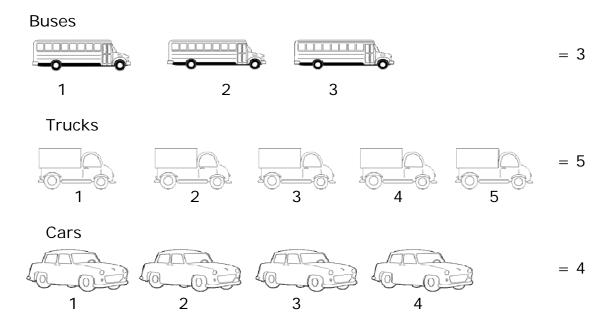


Na	me
----	----

Date ____

Explanation to #3

Step 1) Count all the vehicles.



Step 2) we will solve each question with the help of step 1.

A) After counting, we found that there are 4 cars.

B) After counting, we add all automobiles (Car + Truck + Bus)

(4 + 5 + 3) = 12

C) After counting, it is concluded that the truck is most frequent vehicle.